# AMUNDI ETF DAX UCITS ETF DR

# EQUITY

#### Key Information (Source: Amundi)

Net Asset Value (NAV) : **424.52 ( EUR )** NAV and AUM as of : **30/06/2025** Assets Under Management (AUM) : **1,593.17 ( million EUR )** ISIN code : **FR0010655712** Replication type : **Physical** Benchmark : **100% DAX NET RETURN INDEX** 

#### **Objective and Investment Policy**

This ETF seeks to replicate as closely as possible the performance of the DAX index whether the trend is rising or falling.

# FACTSHEET

Marketing communication

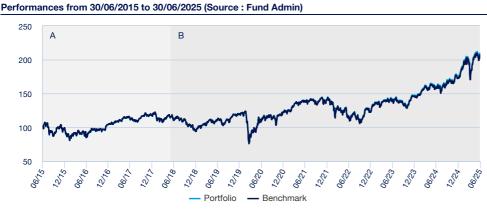
30/06/2025

#### Risk Indicator (Source : Fund Admin)



The SRI represents the risk and return profile as presented in the Key Information Document (KID). The lowest category does not imply that there is no risk. The SRI is not guaranteed and may change over time. The risk indicator assumes you keep the product for 5 years. The summary risk indicator is a guide to the level of risk of this product compared to other products. It shows how likely it is that the product will lose money because of movement in the markets or because we are not able to pay

#### Returns (Source: Fund Admin) - Past performance does not predict future returns



**Risk indicators (Source: Fund Admin)** 

you.

	1 year 3 years	Inception to date *
Portfolio volatility	17.21% 15.34%	21.75%
Benchmark volatility	17.20% 15.34%	21.75%
Ex-post Tracking Error	0.12% 0.14%	0.16%
Sharpe ratio	1.65 1.30	0.33

\* Volatility is a statistical indicator that measures an asset's variations around its average value. For example, market variations of +/- 1.5% per day correspond to a volatility of 25% per year. The higher the volatility, the higher the risk. The Tracking Error indicator measures the performance's difference between the fund and the benchmark

A : Benchmark index until 06/05/2018 : MSCI Germany B : Benchmark Index as of 06/06/2018 : DAX Cumulative returns\* (Source: Fund Admin)

Since	<b>YTD</b> 31/12/2024	1 month 30/05/2025	3 months 31/03/2025	<b>1 year</b> 28/06/2024	<b>3 years</b> 30/06/2022	<b>5 years</b> 30/06/2020	<b>Since</b> 16/09/2008
Portfolio	19.61%	-0.37%	7.53%	30.58%	84.06%	89.24%	257.61%
Benchmark	19.39%	-0.37%	7.33%	30.35%	82.96%	87.33%	250.27%
Spread	0.22%	0.00%	0.20%	0.23%	1.10%	1.91%	7.34%

Calendar year performance\* (Source: Fund Admin)

	2024	2023	2022	2021	2020	2019	2018	2017	2016	2015
Portfolio	18.24%	19.62%	-12.87%	15.33%	3.04%	24.89%	-18.26%	12.20%	5.85%	9.27%
Benchmark	18.01%	19.34%	-13.10%	15.18%	2.83%	24.60%	-18.29%	12.17%	5.82%	9.29%
Spread	0.23%	0.28%	0.23%	0.16%	0.22%	0.29%	0.04%	0.03%	0.03%	-0.02%

\* Source : Amundi. The above cover complete periods of 12 months for each calendar year. Past performance is no predictor of current and future results and does not guarantee future yield. Any losses or gains do not take into consideration any costs, commissions and fees incurred by the investor in the issue and buyout of the shares (e.g. taxes, brokerage fees or other commissions deducted by the financial intermediary). If performance is calculated in a currency other than the euro, any losses or gains generated can thereby be affected by exchange rate fluctuations (both upward and downward). The discrepancy accounts for the performance difference between the portfolio and the index.





#### amundietf.com

This material is solely for the attention of "professional" investors.

# EQUITY

# Meet the Team



Isabelle Lafargue Head of Index & Multistrategies Management -Regional Funds



Portfolio Manager - Index & Multistrategies



Salah Benaissa

Co-Portfolio Manager

## Index Data (Source : Amundi)

#### **Description of the Index**

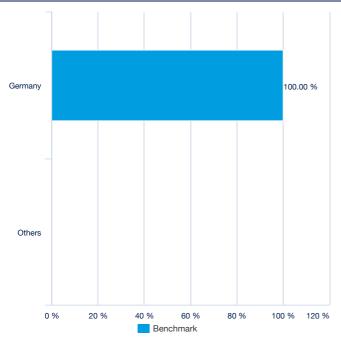
The equities in the DAX Index are leading securities traded in the German markets. It includes the 40 highest and most actively traded market caps on the "Prime Standard" market segment of the Frankfurt Stock Exchange

# Information (Source: Amundi)

Asset class : **Equity** Exposure : **Europe** Benchmark index currency : **EUR** 

#### Holdings : 40

# Geographical breakdown (for illustrative purposes only - Source: Amundi)

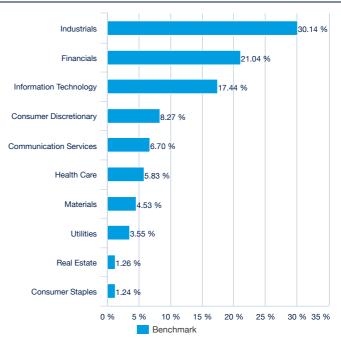


## Top 10 benchmark holdings (source : Amundi)

	% of assets (Index)
SAP SE / XETRA	14.65%
SIEMENS AG-REG	10.02%
ALLIANZ SE-REG	7.94%
DEUTSCHE TELEKOM NAM (XETRA)	6.70%
AIRBUS SE-BERLIN	6.27%
RHEINMETALL ORD	4.78%
MUENCHENER RUECKVER AG-REG	4.30%
SIEMENS ENERGY AG	3.88%
DEUTSCHE BOERSE AG	3.12%
DEUTSCHE BANK NAMEN	3.03%
Total	64.68%

For illustrative purposes only and not a recommendation to buy or sell securities.

## Benchmark Sector breakdown (for illustrative purposes only - Source : Amundi)





# EQUITY

# Principal characteristics (Source : Amundi)

Fund structure	Mutual Fund (FCP) under French law			
UCITS compliant	UCITS			
Management Company	Amundi Asset Management			
Administrator	CACEIS Fund Administration France			
Custodian	CACEIS Bank			
Independent auditor	Deloitte & Associés			
Share-class inception date	16/09/2008			
Date of the first NAV	16/09/2008			
Share-class reference currency	EUR			
Classification	Euro zone equities			
Type of shares	Accumulation and/or Distribution			
ISIN code	FR0010655712			
Minimum investment to the secondary market	1 Share(s)			
Frequency of NAV calculation	Daily			
Management fees and other administrative or operating costs	0.10%			
Minimum recommended investment period	5 years			
French tax wrapper	PEA eligible			
Fiscal year end	March			
Primary Market Maker	BNP Paribas			

# Listing data (source : Amundi)

Place	Hours	CCY	Mnemo	Bloomberg Ticker	Bloomberg iNAV	Reuters RIC	Reuters iNAV
Nyse Euronext Paris	9:05 - 17:35	EUR	CG1	CG1 FP	INCG1	CG1.PA	INCG1INAV.PA
London Stock Exchange	8:00 - 16:30	GBX	CG1	CG1 LN	INCG1	CG1.L	INCG1INAV.PA
Deutsche Börse	9:00 - 17:30	EUR	18MJ	CG1GR GY	INCG1	CG1.DE	INCG1INAV.PA
Borsa Italiana	9:00 - 17:30	EUR	CG1	CG1 IM	INCG1	CG1.MI	INCG1INAV.PA
BIVA	-	EUR	CG1	CG1N MM	-	-	-

**ETF Capital Markets contact** 

Hotline : +33 (0)1 76 32 47 74 info-etf@amundi.com

# Contact

#### **ETF Sales contact**

France & Luxembourg	+33 (0)1 76 32 65 76	Téléphone	+33 (0)1 76 32 19 93			
Germany & Austria	+49 (0) 800 111 1928	Bloomberg IB Chat	Capital Markets Amundi ETF			
Italy	+39 02 0065 2965		Capital Markets Amundi HK ETF			
Switzerland (German)	+41 44 588 99 36	ETF Market Makers contact				
Switzerland (French)	+41 22 316 01 51	DND Davids an	.00.(0)1.40.14.00.01			
United Kingdom	+44 (0) 20 7 074 9598	BNP Paribas	+33 (0)1 40 14 60 01			
UNITED KINGDOM (Instit)	+44 (0) 800 260 5644	Kepler Cheuvreux	+33 (0)1 53 65 35 25			
Netherlands	+31 20 794 04 79	Amundi contact				
Nordic countries	+46 8 5348 2271	Annunui contact				
Hong Kong	+65 64 39 93 50	Amundi ETF				
Spain	+34 914 36 72 45	90 bd Pasteur				
		CS 21564				
		75 730 Paris Cedex 15 - France				



# EQUITY

# **Index Providers**

STOXX and its licensors (the "Licensors") have no relationship to the Amundi Asset Management, other than the licensing of the Index and the related trademarks for use in connection with the Subfund. STOXX and its Licensors do not : Sponsor, endorse, sell or promote the Subfund. Recommend that any person invest in the Subfund or any other securities. Have any responsibility or liability for or make any decisions about the timing, amount or pricing of Subfund. Have any responsibility or liability for the administration, management or marketing of the Subfund. Consider the needs of the Subfund or the owners of the Subfund in determining, composing or calculating the Index or have any obligation to do so. STOXX and its Licensors will not have any liability in connection with the Subfund. Specifically, STOXX and its Licensors do not make any warranty, express or implied and disclaim any and all warranty about : The results to be obtained by the Subfund, the owner of the Subfund or any other person in connection with the use of the Index and the data included in the Index ; The accuracy or completeness of the Index and its data; The merchantability and the fitness for a particular purpose or use of the Index and its data; STOXX and its Licensors will STOXX or its Licensors house or indirect, punitive, special or consequential damages or losses, even if STOXX or its Licensors knows that they might occur. The licensing agreement between the Asset Manager and STOXX is solely for their benefit and not for the benefit of the owners of the Subfund or any other third parties.

#### Important information

The Fund presents an unmeasurable risk of capital loss. Past performance in no way serves as either an indication of future results or a guarantee of future returns. For further information about the risks and before making any investment, refer to the Key Investor Information Document (KIID) and the prospectus for each fund, available in French on request or on the website: amundietf. fr The information contained in this document has been obtained from sources believed to be reliable. Amundi cannot, however, ensure that the information is accurate and reserves the right to amend the analyses presented above at any time. This document is of a non-contractual nature and in no way constitutes a recommendation, solicitation of an offer or an offer regarding a purchase, sale or exchange relating to the Fund described herein, and must under no circumstances be interpreted as such. The transparency policy and information on the composition of the funds' assets are available at amundietf.com. The indicative net asset value is published by the stock markets. Fund units purchased on the secondary market cannot generally be resold directly to the Fund. Investors must buy and sell units on a secondary market with the assistance of an intermediary (e.g. a broker) and may, in this case, have to pay charges. In addition, it is possible that investors may pay more than the current net asset value when they buy units and receive less than the current net asset value when they sell. Complete list of brokers and marketmakers available at : amundietf.com Financial intermediary fees apply. Only for SFDR 8 and SFDR 9 products Please note that this passively managed fund replicates an underlying index which methodology aims at providing a broad market exposure without considering ESG factors or exclusions. Therefore, you might be exposed to securities that might be involved in serious controversies, acute sustainability risks or material negative impact on sustainability factors. Please refer to the legal documentation and index met

This document is designed exclusively for institutional, professional, qualified or sophisticated investors and distributors. It is not meant for the general public or private clients of any jurisdiction or those qualified as 'US Persons'. Approved investors in regard to the European Union are those which are defined as "Professional" investors in Directive 2004/39/EC of 21 April 2004 "MiFID" or, as the case may be, as defined under each local legislation and, insofar as the offer in Switzerland is concerned, "qualified investors" as set forth in the federal Law on Collective Investments (LPCC), the Ordinance on collective investments of 22 November 2006 (OPCC) and the FINMA 08/8 Circular regarding the legislation on collective investments of 20 November 2008. This document shall not, under any circumstance, be sent within the European Union to non "Professional" investors as defined by the MFI or under each local legislation, or in Switzerland to those investors which are not defined as "qualified investors" in the applicable law and regulations.

